

## **Surge arrester**

3-Electrode arrester

Series/Type: DG3R350L

**Customer:** 

Version/Date: Issue 02/2016-02-26



# Surge arrester 3-Electrode arrester DG3R350L

Features	Applications		
Extremely small size	<ul><li>Splitter</li></ul>		
<ul> <li>Extremely fast response time</li> </ul>	<ul><li>PCI Cards</li></ul>		
<ul> <li>Eexcllent SMD handing</li> </ul>	<ul><li>Morden</li></ul>		
<ul> <li>Stable performance over life</li> </ul>	<ul><li>Line cards</li></ul>		
<ul> <li>Very low capacitance</li> </ul>			
<ul> <li>High insulation resistance</li> </ul>			
<ul> <li>RoHS-compatible</li> </ul>			
UL-identification, No:E311500			
Electrical specifications		1	
DC breakdown voltage <sup>2) 3)</sup>		350	V
——Circuit current less than 2mA		±20	%
Impulse breakdown voltage 1)			
at 1kv/us -Typical values of distribution		≤700	V
Insulation resistance at DC 100V		≥1	GΩ
Capacitance at 1MHz 2)		≤1	Pf
Service life 2)			
10 operations 8/20	)us	5	KA
10 operations 50H	z,1S	5	A
300 operations 10/10	000us	200	A
Weight		1	g
Storage and operations temperature		-40+90	°C
Climatic category (GB/T 9043, IEC61643-1)		40/90/21	
Marking,Blue positive		DG3R350L	





Tel: +86-510-81707285

Fax: +86-510-81707277

www.jsdgme.com

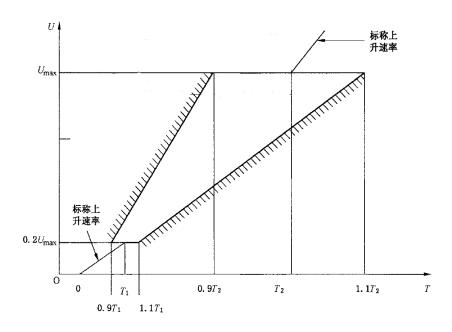
DC Elec. Issue 02/2016-02-26



Surge arrester

## 3-Electrode arrester DG3R350L

## DC breakdown voltage



8/20us, Test wave

T1=1.25T=8us±20%

T2=20us±20%

10/700us, Test Wave

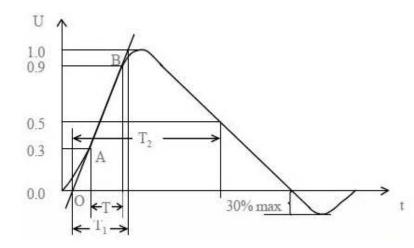
T1=1.67T=10us±20%

T2=700us±20%

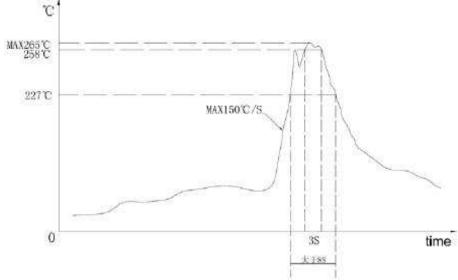
10/1000us,Test Wave

T1=1.67T=10us±20%

T2=1000us±20%



## Recommended wave slodering profile



DC Elec. Issue 02/2016-02-26

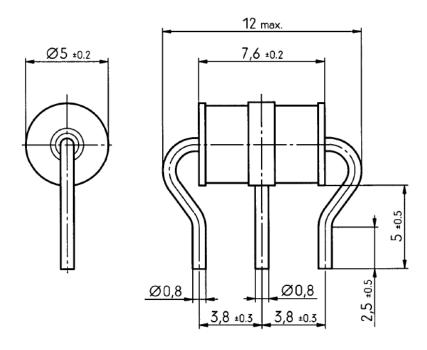


Surge arrester

### 3-Electrode arrester DG3R350L

- 1) Sampling size in accordance to AQL(C=0)
- 2) DC spark-over voltage ±35% after load
- 3) Tests according to ITU-T Rec. K. 12 and IEC61643-1

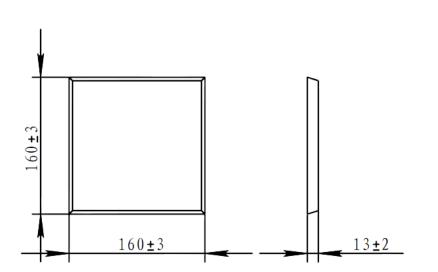
#### **Dimensions**



Wire Tin-plated

Dimensions in mm

## Packaging



100pcs/box

## Cautions and warnings

- Surge arresters must not be operated directly in power supply networks
- Surge arresters may become hot in case of longer periods of current stress (danger of burning).
- If the contacts of the surge arrester are defective, current stress can lead to the formation of sparks and loud noises.
- Surge arresters may be used only within their specified values. In case of overload, the head contacts may fail or the component may be destroyed.
- Damaged surge arresters must not be re-used.

DC Elec. Issue 02/2016-02-26